### Product data sheet

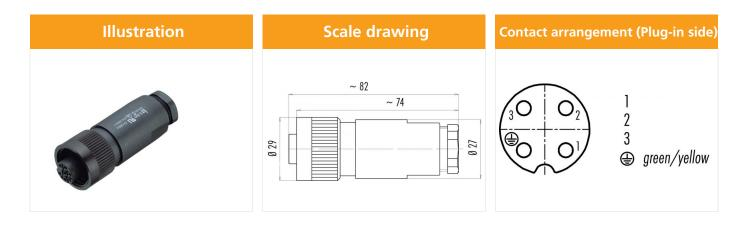
## **Power connectors**



Product description

RD24 female cable connector, Contacts: 3+PE, 8.0 - 10.0 mm, unshielded, screw clamp, IP67, UL, ESTI+, VDE, PG11

Area Order number RD24 series 693 99 4222 110 04



You can find the component part drawing and assembly instructions on the next page.

# **Technical data**

### **General values**

Connector design Connector locking system Termination Wire gauge (mm) Wire gauge (AWG) Cable outlet Upper limit temperature Lower limit temperature Customs tariff number female cable connector screw screw clamp max. 2.50 mm<sup>2</sup> max. AWG 14 8.0 - 10.0 mm 100 °C -40 °C 85369010

### **Electrical values**

Rated current (40 °C) Rated voltage Rated voltage UL Rated impulse voltage Pollution degree Overvoltage category Insulating material group Insulation resistance EMC compliance Degree of protection Mechanical operation

### Material

Contact material Contact plating Contact body material REACH SVHC CuZn (brass) Ag (silver) PBT (UL94 V-0) CAS 7439-92-1 (Lead)

> 500 Mating cycles

16 A (12 A UL)

600

3

Ш

III ≥ 10<sup>10</sup> Ω

IP67

6000 V

unshielded

400 (UL 600 V) V

### authorization/approvals

Approval 1 Approval 2 Approval 3 UL ESTI+ VDE



### Product data sheet

## **Power connectors**

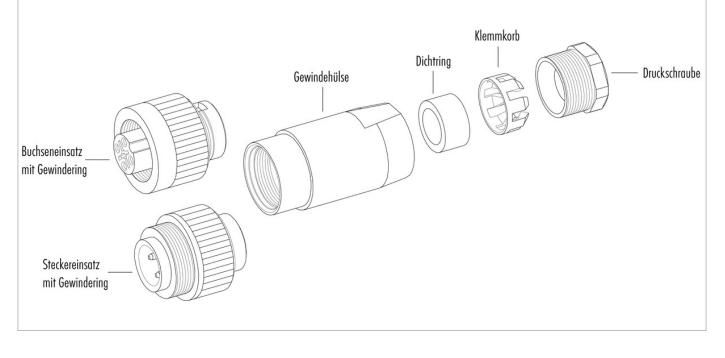


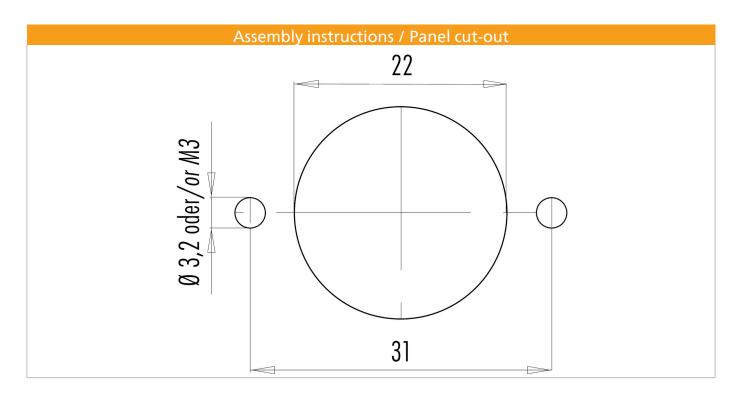
Product description

RD24 female cable connector, Contacts: 3+PE, 8.0 - 10.0 mm, unshielded, screw clamp, IP67, UL, ESTI+, VDE, PG11

Area Order number RD24 series 693 99 4222 110 04

#### Component part drawing







## Product data sheet

## **Power connectors**



Product description

RD24 female cable connector, Contacts: 3+PE, 8.0 - 10.0 mm, unshielded, screw clamp, IP67, UL, ESTI+, VDE, PG11

Area Order number RD24 series 693 99 4222 110 04

## Security notices

The connector must not be plugged or unplugged under load. Non-observance and improper use can result in personal injury.

The connectors have been developed for applications in plant engineering, control and electrical equipment construction. The user is responsible for checking whether the connectors can also be used in other areas of application.

To protect against unintentional opening of the connector, the thread between the housing and the connector head must be secured with a suitable cyanoacrylate adhesive when used in circuits with voltages dangerous to the touch. This does not apply to connectors used in SELV and PELV circuits according to IEC 61140 (EN 61140, VDE 0140-1).

Connectors which are used in circuits with voltages dangerous to the touch may only be installed and used by, or under the supervision of, persons with electrical engineering training, taking into account the applicable regulations and standards.

The user must take suitable safety precautions to ensure that the connector cannot be accidentally disconnected.

Plug connectors with enclosure protection IP 67 and IP 68 are not suitable for use under water. When used outdoors, the plug connectors must be protected separately against corrosion. For further information on the IP protection classes, please refer to the "Technical Information" download centre. To lock the cable connector with the device connector, the threaded ring is tightened "hand-tight" (approx. 50 cNm).

