
Product data sheet

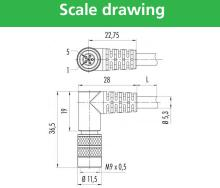
Subminiature connectors

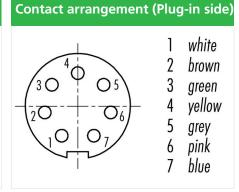


Product description M9 IP67 female angled connector, Contacts: 7, shielded, moulded on cable, IP67, PUR black, 8 x 0.14 mm²

M9 IP67 series 702 Order number 79 1422 75 07







Technical data

General values

Connector design female angled connector Connector locking system screw moulded on cable Termination Wire gauge (mm) 0.14 mm² AWG 26 Wire gauge (AWG) 70°C Upper limit temperature Lower limit temperature -25 °C 85444290 Customs tariff number

Cable data

Cable length 5 m Sheath material PUR PVC Single-lead insulation Halogen free No Single-lead structure 18x0.1 mm Cable diameter 5.4 mm Cable color black Conductor resistance Temperature range, moving cable, °C fro5f℃ Temperature range, moving cable, °C to +80°C Temperature range, fixed cable, °C from-25°C Temperature range, fixed cable, °C to +80°C Bending radius, fixed cable $\geq 15 \times \emptyset$ Bending radius, moving cable ≥ 75 x Ø

Electrical values

Rated current (40 °C) Rated voltage 125 V 1500 V Rated impulse voltage Pollution degree Overvoltage category Ш Insulating material group Ш $\geq 10^{10} \, \Omega$ Insulation resistance EMC compliance shielded Degree of protection Mechanical operation > 500 Mating cycles

Material

CuSn (bronze) Contact material Contact plating Au (gold) PBT (UL94 V-0) Contact body material Housing material PUR Locking material REACH SVHC

CuZn (Brass nickel plated) CAS 7439-92-1 (Lead)

Product data sheet

Subminiature connectors



Product description M9 IP67 female angled connector, Contacts: 7, shielded, moulded on cable, IP67, PUR black, 8 x 0.14 mm²

Area M9 IP67 series 702 Order number 79 1422 75 07

Security notices

The connector must not be plugged or unplugged under load. Non-observance and improper use can result in personal injury.

The connectors have been developed for applications in plant engineering, control and electrical equipment construction. The user is responsible for checking whether the connectors can also be used in other areas of application.

To lock the cable connector with the device connector, the threaded ring is tightened "hand-tight" (approx. 50 cNm).