Product data sheet

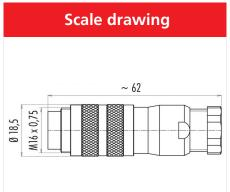
Miniature connectors

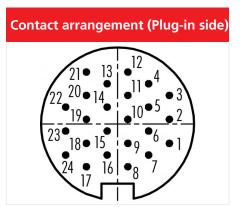


Product description M16 IP67 male cable connector, Contacts: 24, 6.0 - 8.0 mm, shieldable, solder, IP67, UL

Area M16 IP67 series 423 Order number 99 5695 00 24







You can find the component part drawing and assembly instructions on the next page.

Technical data

General values

Connector design Connector locking system Termination Wire gauge (mm) Wire gauge (AWG) Cable outlet Upper limit temperature Lower limit temperature Customs tariff number male cable connector screw solder 0.14 mm² AWG 26 6.0 - 8.0 mm 95 °C -30 °C 85369010

Electrical values

Rated current (40 °C) 1 A Rated voltage 60 V Rated impulse voltage 500 V Pollution degree Overvoltage category Ш Insulating material group $\geq 10^{10} \, \Omega$ Insulation resistance shieldable EMC compliance Degree of protection IP67 Mechanical operation > 500 Mating cycles

Material

Contact material CuZn (brass)
Contact plating Au (gold)
Contact body material PBT (UL94 V-0)
REACH SVHC CAS 7439-92-1 (Lead)

authorization/approvals

Approval 1 UL

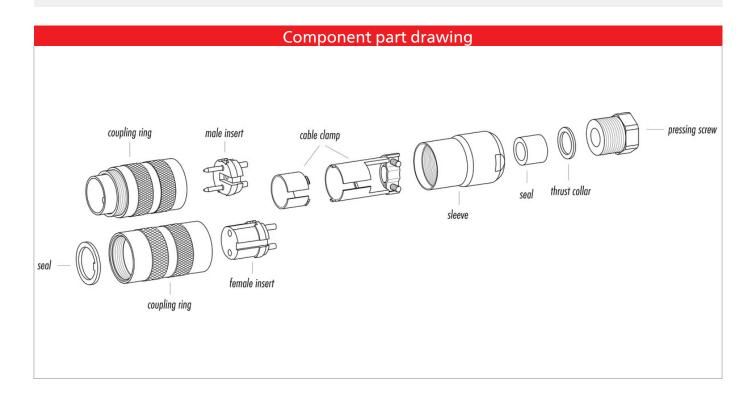
Product data sheet

Miniature connectors



Product description M16 IP67 male cable connector, Contacts: 24, 6.0 - 8.0 mm, shieldable, solder, IP67, UL

Area M16 IP67 series 423 Order number 99 5695 00 24



Straight version (Version with shield clamping ring) 1. Bead pressing screw, pinch ring, seal, distance shell and first shield clamping ring on cable. 2. Strip wires, widen shield and bead second shield clamping rings. 3. Solder wires, snap distance shell, push the two shield clamping rings together and cutt off projecting shielding braid. 4. Assemble remaining parts according to picture.

Product data sheet

Miniature connectors



Product description M16 IP67 male cable connector, Contacts: 24, 6.0 - 8.0 mm, shieldable, solder, IP67, UL

Area M16 IP67 series 423 Order number 99 5695 00 24

Security notices

The connectors have been developed for applications in plant engineering, control and electrical equipment construction. The user is responsible for checking whether the connectors can also be used in other areas of application.

Plug connectors with enclosure protection IP 67 and IP 68 are not suitable for use under water. When used outdoors, the plug connectors must be protected separately against corrosion. For further information on the IP protection classes, please refer to the "Technical Information" download centre. To lock the cable connector with the device connector, the threaded ring is tightened "hand-tight" (approx. 50 cNm).