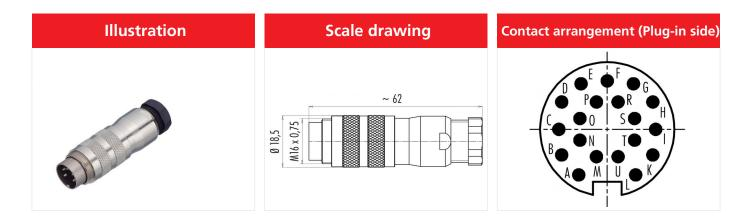
Product data sheet Miniature connectors



Product description

M16 IP67 male cable connector, Contacts: 19, 6.0 - 8.0 mm, shieldable, solder, IP67, UL

Area Order number M16 IP67 series 423 99 5661 00 19



You can find the component part drawing and assembly instructions on the next page.

Technical data

General values

Connector design Connector locking system Termination Wire gauge (mm) Wire gauge (AWG) Cable outlet Upper limit temperature Lower limit temperature Customs tariff number male cable connector screw solder max. 0.25 mm² max. AWG 24 6.0 - 8.0 mm 95 °C -30 °C 85369010

Electrical values

Rated current (40 °C) Rated voltage Rated impulse voltage Pollution degree Overvoltage category Insulating material group Insulation resistance EMC compliance Degree of protection Mechanical operation

Material

Contact material Contact plating Contact body material REACH SVHC

authorization/approvals

Approval 1

UL

3 A

1

L

III ≥ 10¹⁰ Ω

IP67

60 V

500 V

shieldable

CuZn (brass)

Au (gold) PBT (UL94 V-0)

> 500 Mating cycles

CAS 7439-92-1 (Lead)



Product data sheet Miniature connectors

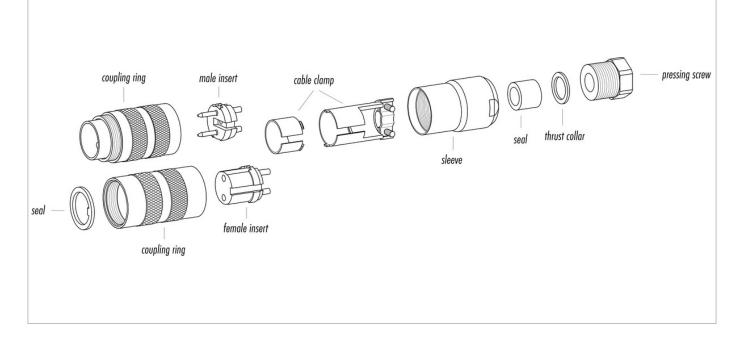


Product description

M16 IP67 male cable connector, Contacts: 19, 6.0 - 8.0 mm, shieldable, solder, IP67, UL

Area Order number M16 IP67 series 423 99 5661 00 19

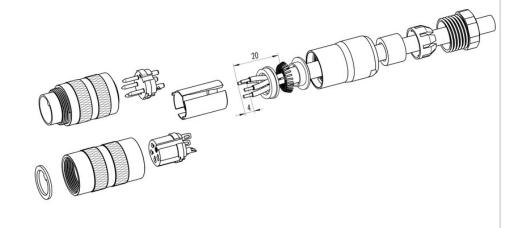
Component part drawing



Assembly instructions / Panel cut-out

Straight version

- (Version with shield clamping ring)
- 1. Bead pressing screw, pinch ring, seal, distance shell and first shield clamping ring on cable.
- 2. Strip wires, widen shield and bead second shield clamping ring.
- Solder wires, snap distance shell, push the two shield clamping rings together and cutt off projecting shielding braid.
- 4. Assemble remaining parts according to picture.





Product data sheet Miniature connectors



Product description

M16 IP67 male cable connector, Contacts: 19, 6.0 - 8.0 mm, shieldable, solder, IP67, UL

Area Order number M16 IP67 series 423 99 5661 00 19

Security notices

The connectors have been developed for applications in plant engineering, control and electrical equipment construction. The user is responsible for checking whether the connectors can also be used in other areas of application.

Plug connectors with enclosure protection IP 67 and IP 68 are not suitable for use under water. When used outdoors, the plug connectors must be protected separately against corrosion. For further information on the IP protection classes, please refer to the "Technical Information" download centre. To lock the cable connector with the device connector, the threaded ring is tightened "hand-tight" (approx. 50 cNm).