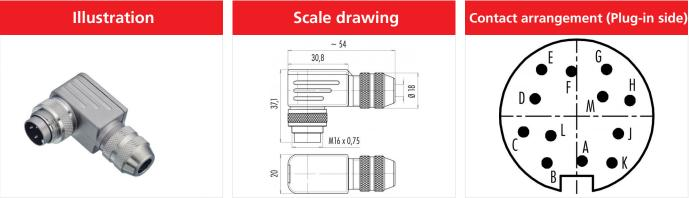
## **Product data sheet** Miniature connectors



Product description

M16 IP67 male angled connector, Contacts: 12, 6.0 - 8.0 mm, shieldable, solder, IP67, UL

Area Order number M16 IP67 series 423 99 5629 75 12



You can find the component part drawing and assembly instructions on the next page.

### **Technical data**

#### **General values**

Connector design Connector locking system Termination Wire gauge (mm) Wire gauge (AWG) Cable outlet Upper limit temperature Lower limit temperature Customs tariff number

male angled connector screw solder max. 0.25 mm<sup>2</sup> max. AWG 24 6.0 - 8.0 mm 95 °C -30 °C 85369010

#### **Electrical values**

Rated current (40 °C) Rated voltage Rated impulse voltage Pollution degree Overvoltage category Insulating material group Insulation resistance EMC compliance Degree of protection Mechanical operation

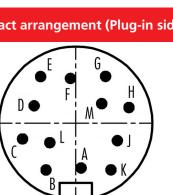
#### Material

Contact material Contact plating Contact body material REACH SVHC

#### authorization/approvals

Approval 1

UL



3 A 60 V 500 V 1 L Ш  $\geq 10^{10} \Omega$ shieldable IP67 > 500 Mating cycles

CuZn (brass) Au (gold) PBT (UL94 V-0) CAS 7439-92-1 (Lead)

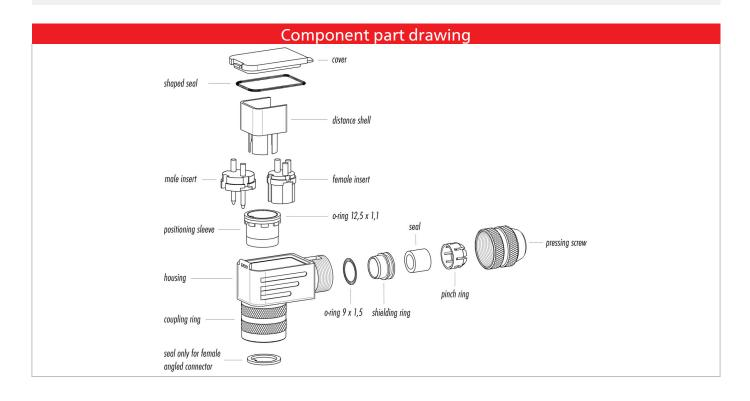
## Product data sheet Miniature connectors

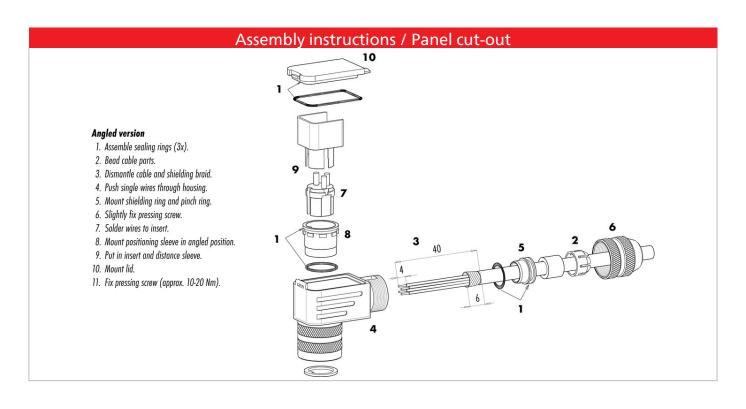


Product description

M16 IP67 male angled connector, Contacts: 12, 6.0 - 8.0 mm, shieldable, solder, IP67, UL

Area Order number M16 IP67 series 423 99 5629 75 12





# Product data sheet Miniature connectors



Product description

M16 IP67 male angled connector, Contacts: 12, 6.0 - 8.0 mm, shieldable, solder, IP67, UL

Area Order number M16 IP67 series 423 99 5629 75 12

### Security notices

The connectors have been developed for applications in plant engineering, control and electrical equipment construction. The user is responsible for checking whether the connectors can also be used in other areas of application.

Plug connectors with enclosure protection IP 67 and IP 68 are not suitable for use under water. When used outdoors, the plug connectors must be protected separately against corrosion. For further information on the IP protection classes, please refer to the "Technical Information" download centre. To lock the cable connector with the device connector, the threaded ring is tightened "hand-tight" (approx. 50 cNm).