### **Product data sheet**

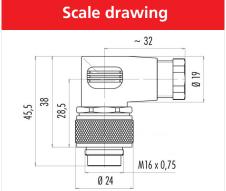
### Miniature connectors

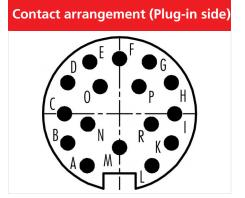


Product description M16 IP67 male angled connector, Contacts: 16, 4.0 - 6.0 mm, unshielded, solder, IP67

Area M16 IP67 series 723 Order number 99 0505 106 16







You can find the component part drawing on the next page.

# **Technical data**

### **General values**

Connector design
Connector locking system
Termination
Wire gauge (mm)
Wire gauge (AWG)
Cable outlet
Upper limit temperature
Lower limit temperature
Customs tariff number

male angled connector screw solder max. 0.25 mm<sup>2</sup> max. AWG 24 4.0 - 6.0 mm 95 °C -40 °C 85369010

#### **Electrical values**

Rated current (40 °C) 3 A 60 V Rated voltage Rated impulse voltage 500 V Pollution degree Overvoltage category Insulating material group Ш  $\geq 10^{10} \, \Omega$ Insulation resistance unshielded EMC compliance Degree of protection Mechanical operation > 500 Mating cycles

#### **Material**

Contact material Contact plating Contact body material Housing material REACH SVHC CuZn (brass) Au (gold) PBT (UL94 V-0) PA CAS 96-45-7 (Imidazolidine-2-thione) CAS 7439-92-1 (Lead)

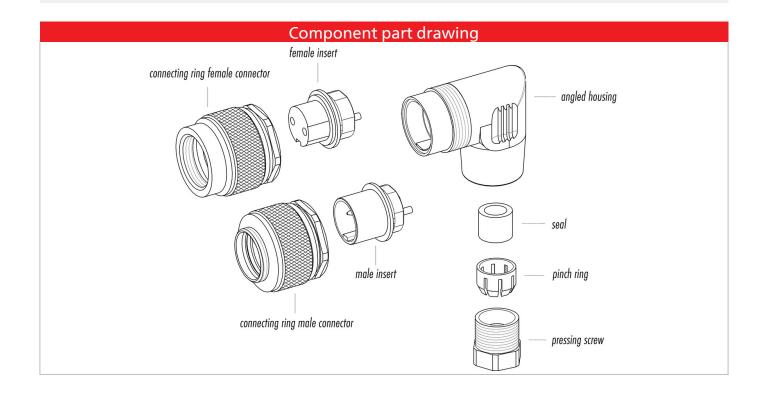
### **Product data sheet**

# Miniature connectors



Product description M16 IP67 male angled connector, Contacts: 16, 4.0 - 6.0 mm, unshielded, solder, IP67

Area M16 IP67 series 723 Order number 99 0505 106 16



### **Product data sheet**

# Miniature connectors



Product description M16 IP67 male angled connector, Contacts: 16, 4.0 - 6.0 mm, unshielded, solder, IP67

Area M16 IP67 series 723 Order number 99 0505 106 16

### Security notices

The connectors have been developed for applications in plant engineering, control and electrical equipment construction. The user is responsible for checking whether the connectors can also be used in other areas of application.

Plug connectors with enclosure protection IP 67 and IP 68 are not suitable for use under water. When used outdoors, the plug connectors must be protected separately against corrosion. For further information on the IP protection classes, please refer to the "Technical Information" download centre. To lock the cable connector with the device connector, the threaded ring is tightened "hand-tight" (approx. 50 cNm).